IOWA STATE UNIVERSITY College of Engineering

Does Fundamental Engineering Research Cause Timely and Adequate Societal impact?

Sri Sritharan

YES. NO. MAYBE. I DON'T KNOW CAN YOU REPEAT THE QUESTION?

Societal Impact

- 1,510,000,000 results (0.62 seconds)
- 18,440,000,000 results (0.54 seconds)
- Purdue University
 - "...<u>effect of research in the real world</u> a change or benefit beyond academia to the economy, society, culture, public policy or services, health, and the environment or quality of life."

Three Examples - Precast Concrete

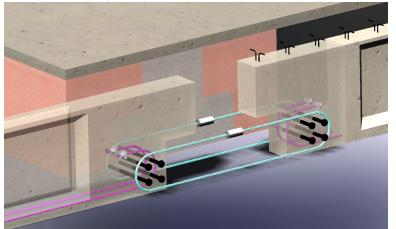
- ABC for Seismic Application (Caltrans)
 - Improved safety, reduced costs and environmental impact, and reduced delivery time
- PreWEC System (NSF)
 - Improved safety and increased resilience
- Tall Wind Turbine Towers (DOE)
 - Improved health, environment and economy

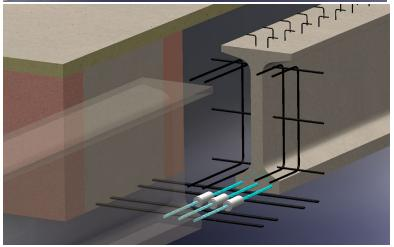
ABC for Seismic

- Positive moment connections
- Vertical acceleration effects
- Ease of construction
- Eliminate active prestressing
- Required detailed and simple analytical modeling

ABC for Seismic







IOWA STATE UNIVERSITY

College of Engineering

Field Implementation







Impact


Significant

Adopted in SDC







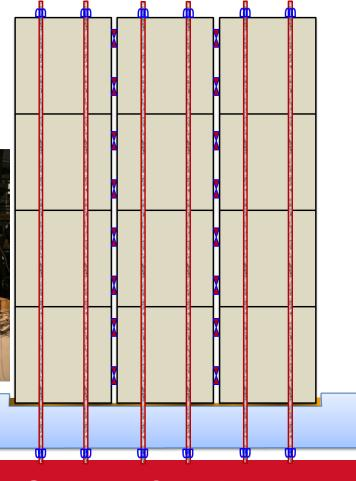


Rocking Precast Wall System

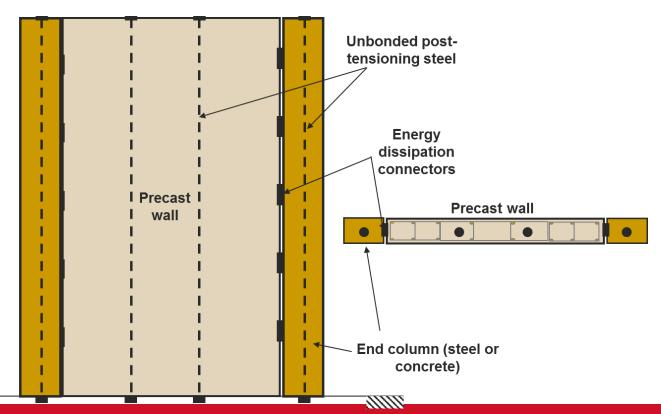
PreWEC condition at 3% drift









Precast Wall with End Columns





Codification



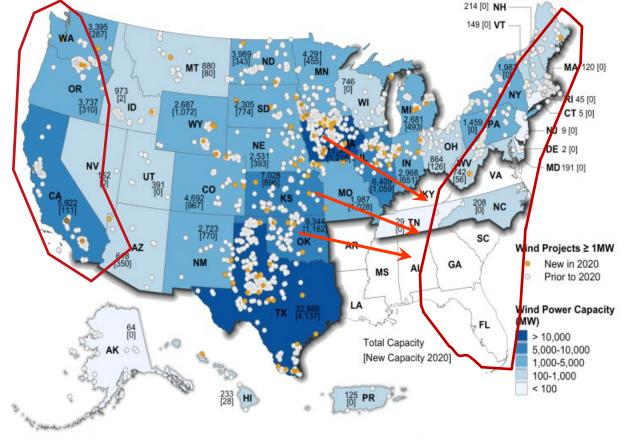
- No single PreWEC system has been implemented in the US
- Limited application of post-tensioned walls

Why?

- Owners are hesitant to use new systems
 - Bridge vs Building

- No incentives
 - Buildings are leased out
 - Building and contents are protected

Wind Power



Note: Numbers within states represent MegaWatts of cumulative installed wind capacity and, in brackets, annual additions in 2020.

ME 996 [73]

Tall Wind Turbine Tower Challenge



Hexcrete







IOWA STATE UNIVERSITY

College of Engineering

Joint Industry Partnership





















Contract Negotiation

- LafargeHolcim
- Berger ABAM
-

Implementation Challenges

Certification

OEM does want a new technology to come into the market!

Wind Power's 'Colossal Market Failure' Threatens Climate Fight

- Turbine makers reel from soaring costs, changes in subsidies
- Chinese companies could grab more of market as rivals stumble

Societal Impact



Caltrans



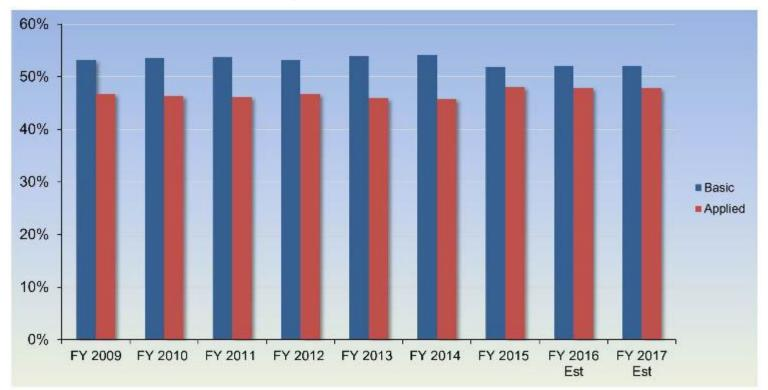




NIH/Medicine

- Basic Research directed toward greater knowledge or understanding of the fundamental aspects of phenomena and of observable facts without specific applications.....
- Applied Research Gain knowledge to determine the means by which a recognized and specific means may be met.

NIH Funding Trends



NSF

- Supports basic research and people to create knowledge that transforms the future.
 - Serves as a primary driver of the U.S. economy
 - Enhances the nation's security
 - Advances knowledge to sustain global leadership

Why is societal impact limited?

Basic vs Applied Research

Strategy/Action Plan





Cycles of Invention and Discovery

- Segregating basic research from applied research is flawed
- Discovery goes both ways Inventions draw on scientific knowledge and scientists gain insight from applications

Narayanamurti and Odumosu

- "unsustainable and unacceptable,"
- Hasten the demise of term "basic" and "applied" research
- "The solutions to the pressing problems facing the nation are too reliant on science and engineering for us not to ensure that they proceed interactively"

A New "Horizontal" to Enhance Use-inspired and Translational Research



DIRECTORATE FOR TECHNOLOGY, INNOVATION AND PARTNERSHIPS (TIP)





YES. NO MAYBE. CAN YOU REPEA